
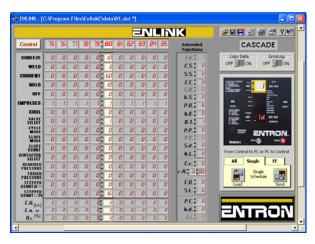


ENLINK 1000/1001 and **ENLINK 1000/1001** CASCADE

Provides PC Interface for Remote Programming and Monitoring of EN1000 Series Controls





A PC or Laptop with RS232/RS485 converter and ENLINK 1000/1001 for Windows may be used as a master device to communicate with EN1000 Series Controls.

ENLINK 1000/1001 allows data programming, copying and downloading all schedules' data. ENLINK 1000/1001 can perform error status monitoring and gather weld data history for use in statistical analysis.

Any PC or Laptop with RS232/RS485 converter may be connected to the 2-wire RS485 network through a daisy chain topology from Control to Control, with a customer wired J485-J485 cable.

Features

- ENLINK 1000/1001 is a Windows 98/2000/XP based program designed with LabVIEW interface.
- Communication on the RS485 network defined with non proprietary ENBUS Protocol.
- Up to 64 Controls may be connected on the same two-wire RS485 network up to one mile in length.
- A Laptop or other device with RS485 interface may be connected on the same two-wire RS485 network.
- Up to 32 Remote Terminals (RT4jrs) may be connected on the same two-wire RS485 network.

- Remote Data Programming.
- Error Status Monitoring for all or any subset of the Controls organized in working groups.
- Store necessary data in database for statistics.
- Operational with EN1000, EN1000 Cascade, EN1001, EN1001 Cascade Series Controls.

ENLINK 1000/1001 is used with EN1000 and EN1001 Series Controls.

ENLINK 1000/1001 CASCADE is used with EN1000 Cascade and EN1001 Cascade Series Controls.

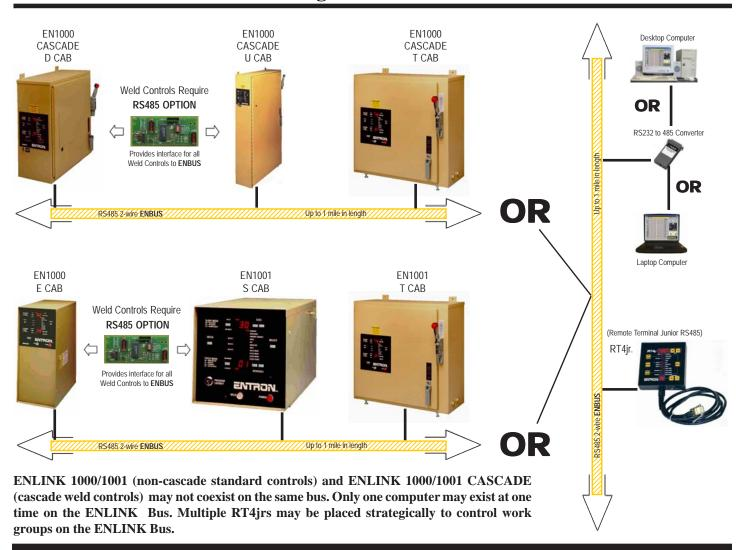
Advantages

- Recognizable ENTRON Front Panel with the same functionality as EN1000 Series Controls.
- May be used for remote programming many controls from one location.
- Working Groups may be defined for easier monitoring error status on controls.
- Allows storage of all data and weld parameters of Weld Controls for statistical analysis.
- OPEN ENBUS Protocol allows connection to RT4jr., or computer or other device with RS485 interface. Customer software may interface directly with Weld Control.



ENLINK 1000/1001 and **ENLINK 1000/1001** CASCADE

Provides PC Interface for Remote Programming and Monitoring of EN1000 Series Controls



- See Instruction Manual 700171 for more information about RT4jr. and RS485 communication.
- Computers and RS485/RS232 converters may be customer provided.

| Distributed by: | | |
|-----------------|--|--|
| | | |
| | | |
| | | |
| | | |

ENTRON Controls, LLC. 1402 S. Batesville Road Greer, SC 29650 (864) 416-0190 FAX (864) 416-0195 www.entroncontrols.com e-mail: info@entroncontrols.com

